

# York's Award-Winning Kitchen Specialists

British kitchens are hard to beat when it comes to luxurious quality and timeless elegance. Our beautiful range had been crafter right here in the UK for over 45 years.

As an independent family-run team, quality has and always will be our top priority. We have carefully selected our British kitchens for their long-lasting finish, outstanding performance and charming looks.

However, it's not just the quality of our products that ensures our kitchens deliver a lifetime of enjoyment. Our expert team will work closely with you to design and install your perfect bespoke interior. We'd be delighted to welcome you to our showroom to discuss your project.

We look forward to meeting you very soon.

LUKE COUNTER
MANAGING DIRECTOR







#### Contents

(
10
1.
34
70
100
128
144
15
188
194
204
20

#### Established 1975 and Made in the UK



We have come a long way since we started our journey almost 50 years ago and we are extremely proud of our heritage. What began as a one-man start up using secondhand machinery to manufacture furniture for friends and family, has now evolved into a successful second generation business, with an 80,000 sq. ft. factory and over 250 members of staff.

We believe that you shouldn't have to compromise when it comes to your dream kitchen, that's why our attention to detail and passion for what we do has helped shape our unique and quintessential range of furniture that we offer our customers today.







#### Award Winning Kitchens

With over 16,000 different cabinet configurations and such a wide and varied range of furniture to choose from, it's no wonder we have picked up some awards along the way.

Choice is at the heart of every Masterclass kitchen design and with 24 ranges, 64 colours and 360 possible combinations to choose from, the journey to creating your dream kitchen begins here...

#### It Starts with a Conversation

We only supply our furniture through a network of approved and appointed kitchen specialists, who have the knowledge and skills to ensure you get the very best from your Masterclass Kitchen.

They will ask you to complete a kitchen wish list to highlight all of the things you ideally want from your new kitchen, before creating a design that's right for you, your lifestyle and your budget. Masterclass Kitchens are individually manufactured for each and every one of our customers, so it is unique to you and your individual space.

Find your nearest showroom using our website.





#### Where Memories are Made

The kitchen is so much more than just a place to cook. It has fast become the heart of the home and the hub of family life.

Whether it's enjoying breakfast on a sunny morning, relaxing with mid-afternoon tea, or catching up on the day's events sharing a meal with family and friends, your Masterclass Kitchen will create memories that will last a lifetime and we hope they will be good ones.

Don't forget to share your very best memories with us on social media.











#### *Get the look*

With ever changing trends and so many different things to take into consideration, we have carefully set out to create a brochure that is full of inspiration and design ideas, which will allow you to discover your dream kitchen.

To achieve your desired look, let us walk you through a variety of combinations that bring together colour, texture and design elements in ways that will set your kitchen apart. After all, we have spent nearly 50 years honing our craft and perfecting our range. Rest assured, you are in safe hands.

Within each colour palette, seamlessly move from classic shakers to modern flat slab-styled kitchens. You can then select the perfect storage and design features for your kitchen from the Signature & Living Collections at the back of the brochure.

#### Let's talk about colour...

CHOOSING YOUR PERFECT COLOUR, TEXTURE AND FINISH

We have created a diverse colour palette that allows you to reflect your personality within your new kitchen.

- Step 1 Our Warm and Cool colour palettes offer you the perfect starting point for your journey. Choose to design a neutral scheme by mixing, matching or contrasting your favourite warm or cool colour tones, or alternatively, style your kitchen using your favourite base colour and add an accent colour, textured finish, or both to pack a punch.
- Step 2 Be bold and embrace your favourite accent colour, which will add a real sense of flair and excitement into your design. It's a perfect way to personalise your new kitchen and ensure your kitchen stands out from the crowd.
- Step 3 Finally, choose to add another dimension to the kitchen by introducing a textured element to the design such as stone, marble, timber or a metallic effect finish, which will add a real sense of glamour. A number of these are also available as matching work surfaces, splashbacks and upstands, as shown in the range finder at the back of the brochure.









Step 3 *Add some texture* 




















SILVER OXIDE COPPER OXIDE

PORCELANA GOLD Striking Stones and Marbles

PORCELANA SILVER

**URBAN SUEDE** 

LEVANTE MARBLE CARRARA MARBLE

Magical Metallics

ARCTIC FROST SILVER SHADOW STORM CLOUD

















EARTH STONE TRUFFLE PIETRA

MIDNIGHT PIETRA

RUSTIC LEATHER

Striking Stones and Marbles

TITANIUM

**BRONZE** 

COPPER **BRASS** 

Warming Woods





















PORTLAND OAK HENLEY OAK

DRIFTWOOD

TUSCAN WALNUT

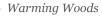
HOXTON OAK

RECLAIMED OAK

MAYFIELD OAK

FARMHOUSE OAK

FLORENCE OAK





ALASKAN OAK











# Explore... Glorious Greens

THIS PALETTE PROVES THAT GREEN IS ONE OF THE MOST VERSATILE COLOUR OPTIONS THERE IS!

**BISCUIT** SAGE GREEN **NEW FOREST** 

PINE GREEN

HUNTER GREEN



Bloomsbury Sage Green SILK PAINTED SLIM SHAKER DOOR

Bloomsbury Olive
SILK PAINTED SLIM SHAKER DOOR

Milano Carrara Marble stone effect worktop and splashback







Bloomsbury Sage Green SILK PAINTED SLIM SHAKER DOOR

Bloomsbury *Olive*SILK PAINTED SLIM SHAKER DOOR









Portland Oak



Marlborough Hunter Green SILK PAINTED SHAKER DOOR

Marlborough Farringdon Grey SILK PAINTED SHAKER DOOR

Milano Levante Marble
STONE EFFECT WORKTOP AND SPLASHBACK

Portland Oak
CABINETRY







Kensington *Pine Green*PAINT EFFECT FIVE-PIECE SLIM SHAKER DOOR



Milano Levante Marble
STONE EFFECT WORKTOP AND SPLASHBACK



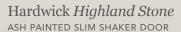


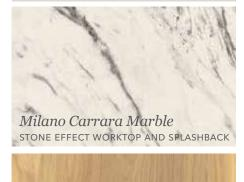






Hardwick New Forest
ASH PAINTED SLIM SHAKER DOOR











Portland Oak



Hardwick New Forest
ASH PAINTED SLIM SHAKER DOOR

Hardwick *Highland Stone*ASH PAINTED SLIM SHAKER DOOR





Portland Oak



Sutton New Forest SILK FLAT SLAB DOOR

Lumina Highland Stone HIGH GLOSS FLAT SLAB DOOR



Ligna Florence Oak
wood effect worktop

Metalix *Copper* splashваск









Oxwich New Forest
GRAINED PAINTED FLAT SLAB DOOR

Oxwich Farringdon Grey GRAINED PAINTED FLAT SLAB DOOR







#### Be Inspired by our Real Kitchens

Take a look at how this customer used Glorious Green in their kitchen scheme. As seen in **Good Homes Magazine.** 

Visit our website to see more inspirational Real Kitchens.















# Explore... The Warm Palette

THE WARM PALETTE IS THE PERFECT STARTING POINT TO CREATE A PLEASANT AND STYLISH DESIGN. MIX COLOURS SUCH AS HIGHLAND STONE AND LAVA TO CREATE A NEUTRAL, YET STRIKING LOOK WITHIN A STATEMENT TWO-TONE KITCHEN. ALTERNATIVELY, CHOOSE A BASE TONE AND THEN LAYER WITH ONE OF OUR MORE VIBRANT COLOURS AND ADD TEXTURE TO GIVE A BOLD, YET COHESIVE LOOK.

IVORY

HERITAGE GREY

HIGHLAND STONE

**FARRINGDON GREY** 

SUNSET

STONE GREY

LAVA

BURNT UMBER



Hardwick *Lava*ASH PAINTED SLIM SHAKER DOOR

Hardwick *Highland Stone*ASH PAINTED SLIM SHAKER DOOR

Milano Levante Marble
MARBLE EFFECT WORKTOP

Tuscan Walnut









Hardwick *Lava*ASH PAINTED SLIM SHAKER DOOR

Hardwick Highland Stone
ASH PAINTED SLIM SHAKER DOOR

Milano *Levante Marble*MARBLE EFFECT WORKTOP







The Signature Collection

Cocktail Cabinet
IN TUSCAN WALNUT





Kensington Highland Stone
PAINT EFFECT FIVE-PIECE SLIM SHAKER DOOR











Carnegie Heritage Grey
ASH PAINTED SHAKER DOOR

Carnegie Stone Grey
ASH PAINTED SHAKER DOOR















Padstow Highland Stone MATT FIVE-PIECE SHAKER DOOR











Solva Farringdon Grey ASH PAINTED SHAKER DOOR



















Amalfi *Sunset* smooth lacquered flat slab door









Sutton Burnt Umber SILK FLAT SLAB DOOR



Sutton Highland Stone SILK FLAT SLAB DOOR

Milano Arctic Frost
STONE EFFECT DOOR AND WORKTOP











Hampton Highland Stone SILK PAINTED FLAT SLAB DOOR

Marlborough *Lava*SILK PAINTED SHAKER DOOR













Lumina Highland Stone HIGH GLOSS FLAT SLAB DOOR













Sutton Highland Stone SILK FLAT SLAB DOOR















Sutton Farringdon Grey SILK FLAT SLAB DOOR









Sutton Farringdon Grey SILK FLAT SLAB DOOR



Milano Arctic Frost
STONE EFFECT DOOR AND WORKTOP

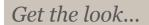
Ligna Florence Oak

WOOD EFFECT WORKTOP AND
FLOATING SHELVING

Metalix *Brass* splashback







Sutton Farringdon Grey
SILK FLAT SLAB DOOR








































# Explore... Blissful Blues

PERFECT WHEN USED AS AN ACCENT, BLISSFUL BLUES CAN ADD DRAMA WHEN MIXED WITH WOODGRAIN AND STONE FINISHES, SUCH AS LIGNA AND MILANO. ENHANCE THE NATURAL APPEAL OF A PROPERTY BY OPTING FOR WINDSOR BLUE, OXFORD BLUE OR MOONLIGHT BLUE AND REALLY MAKE A STATEMENT!

LIGHT BLUE

POWDER BLUE

COASTAL MIST

WINDSOR BLUE

**HEATHER SLATE** 

OXFORD BLUE

INKWELL

MOONLIGHT BLUE





Hatfield *Moonlight Blue*PAINT EFFECT CLASSIC SHAKER DOOR

Hatfield *Highland Stone*PAINT EFFECT CLASSIC SHAKER DOOR

Milano Arctic Frost STONE EFFECT WORKTOP WITH MATCHING UPSTANDS

Portland Oak
CABINETRY

Ligna Mayfield Oak
wood effect worktop





Hatfield Moonlight Blue
PAINT EFFECT CLASSIC SHAKER DOOR

Hatfield *Highland Stone*PAINT EFFECT CLASSIC SHAKER DOOR

Milano Arctic Frost
STONE EFFECT WORKTOP WITH
MATCHING UPSTANDS

Portland Oak

Ligna Mayfield Oak

WOOD EFFECT WORKTOP










Solva Coastal Mist

Solva Scots Grey
ASH PAINTED SHAKER DOOR









Solva *Coastal Mist* 

Solva Scots Grey
ASH PAINTED SHAKER DOOR











The Signature Collection

Cocktail Cabinet
IN PORTLAND OAK







Padstow Moonlight Blue MATT FIVE-PIECE SHAKER DOOR







The Signature Collection

Kitchen Pantry
IN TUSCAN WALNUT



Ashbourne Windsor Blue ash painted shaker door

Ashbourne White
ASH PAINTED SHAKER DOOR











The Signature Collection

Kitchen Pantry
IN PORTLAND OAK



Hardwick Oxford Blue
ASH PAINTED SLIM SHAKER DOOR


Hardwick Farringdon Grey
ASH PAINTED SLIM SHAKER DOOR

Milano Levante Marble
MARBLE EFFECT WORKTOP AND UPSTAND











Hardwick Oxford Blue
ash painted slim shaker door







Marlborough Coastal Mis

Marlborough White SILK PAINTED SHAKER DOOR













Sutton Heather Slate SILK FLAT SLAB DOOR



Sutton Scots Grey SILK FLAT SLAB DOOR

Ligna *Mayfield Oak* wood effect worktop

Metalix *Brass* splashback and matching handles









Roma Oxford Blue SILK PAINTED J-PULL DOOR

Roma Scots Grey
SILK PAINTED J-PULL DOOR

Milano Silver Shadow

Ligna Mayfield Oak

WOOD EFFECT SHELVING









Sutton Heather Slate SILK FLAT SLAB DOOR



Milano Levante Marble
MARBLE EFFECT WORKTOP AND
MATCHING SPLASHBACK

Ligna Washed Oak
WOOD EFFECT FLAT SLAB DOOR

Metalix Aluminium

SPLASHBACK AND MATCHING HANDLES









#### Be Inspired by our Real Kitchens

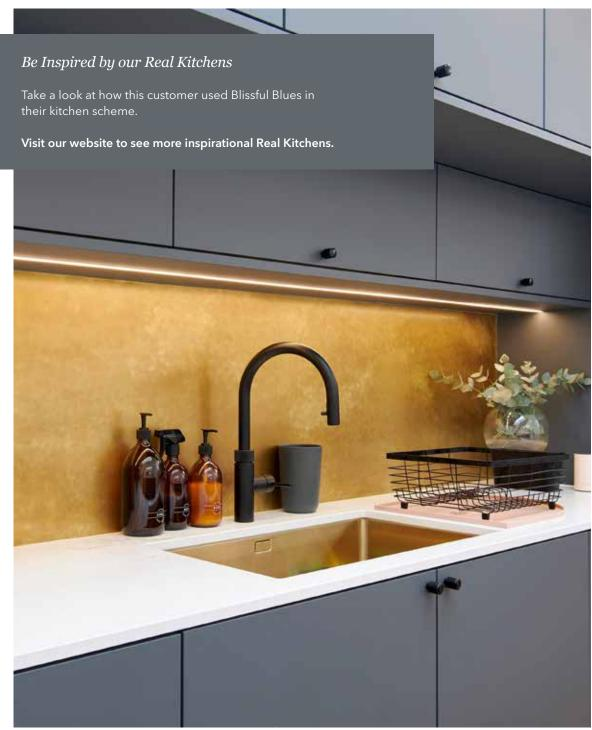
Take a look at how this customer used Blissful Blues in their kitchen scheme.

Visit our website to see more inspirational Real Kitchens.













# Explore... The Cool Palette

THE COOL PALETTE IS FABULOUSLY VERSATILE AND LENDS ITSELF TO MANY DIFFERENT LOOKS. MAKE A REAL STATEMENT AND CHOOSE TO GO SUPER DARK OR CONSIDER SCOTS GREY, MIXED WITH A TEXTURED FINISH SUCH AS MILANO LEVANTE MARBLE, FOR A CALM AND COOL IMPACT!

WHITE **SCOTS GREY** LIGHT GREY GRAPHITE ONYX



Marlborough *Dust Grey* silk painted shaker door



Marlborough Light Grey SILK PAINTED SHAKER DOOR









Ashbourne *Dust Grey* ash painted shaker door

Ashbourne Light Grey
ASH PAINTED SHAKER DOOR







Sutton Light Grey
SILK FLAT SLAB DOOR















Lumina Graphite




















Sutton Dust Gre






Amalfi Onyx smooth lacquered flat slab door










Amalfi Onyx
SMOOTH LACQUERED FLAT SLAB DOOR














Larna *Graphite*PAINT EFFECT FLAT SLAB DOOR



Milano Carrara Marble
MARBLE EFFECT WORKTOP







Roma Light Grey
SILK PAINTED J-PULL DOOR



Roma White
SILK PAINTED J-PULL DOOR









Italia White
HIGH GLOSS J-PULL DOOR











Lumina Light Grey
HIGH GLOSS FLAT SLAB DOOR










### Be Inspired by our Real Kitchens

Take a look at how this customer used The Cool Palette in their kitchen scheme.
















# Explore... Ravishing Reds

CONSIDER A SOFT SHADE THAT EXUDES WARMTH, SUCH AS AUTUMN BLUSH, OR GO FOR SOMETHING COMPLETELY DIFFERENT AND OPT FOR A HINT OF CLARET TO ADD A SPLASH OF WARM COLOUR TO YOUR NEW KITCHEN SCHEME.





Bloomsbury Vintage Rose SILK PAINTED SLIM SHAKER DOOR









Solva *Vintage Rose* ash painted shaker door

Solva *Graphite*ASH PAINTED SHAKER DOOR

Solva Scots Grey
ASH PAINTED SHAKER DOOR

Milano Levante Marble
MARBLE EFFECT WORKTOP









Sherborne Claret
ASH PAINTED SHAKER DOOR

Sherborne Scots Grey
ASH PAINTED SHAKER DOOR







Carnegie Claret
ASH PAINTED SHAKER DOOR

Carnegie Scots Grey
ASH PAINTED SHAKER DOOR

Milano Arctic Frost STONE EFFECT WORKTOP

Portland Oak



Sutton *Autumn Blush* silk flat slab door

Sutton Highland Stone SILK FLAT SLAB DOOR











Hampton Vintage Rose
SILK PAINTED FLAT SLAB DOOR



Hampton Scots Grey
SILK PAINTED FLAT SLAB DOOR

















### Be Inspired by our Real Kitchens

Take a look at how this customer used Passionate Pinks in their kitchen scheme. As seen in **Good Homes Magazine.** 

Visit our website to see more inspirational Real Kitchens.











# Explore... Powerful Purples

INJECT PERSONALITY INTO YOUR DESIGN BY CONSIDERING WISTERIA OR MULBERRY. THE PERFECT COMBINATION TO WARM OR COOL GREYS. POWERFUL PURPLES ARE A COMFORTING YET SUBTLE TONE THAT WILL ADD CHARM AND A BIT OF FUN TO YOUR NEW KITCHEN.

ILLIBERRY



Ashbourne Mulberry ASH PAINTED SHAKER DOOR

Ashbourne *Graphite*ASH PAINTED SHAKER DOOR











Tuscan Walnut

CABINETRY







Hardwick *Mulberry*ASH PAINTED SLIM SHAKER DOOR

Hardwick Wisteria
ASH PAINTED SLIM SHAKER DOOR

Hardwick Light Grey
ASH PAINTED SLIM SHAKER DOOR







Sherborne *Mulberry* ASH PAINTED SHAKER DOOR



Sherborne *Highland Stone* ASH PAINTED SHAKER DOOR








Tuscan Walnut

CABINETRY



Hampton Mulberry
SILK FLAT SLAB PAINTED DOOR











Melrose *Wisteria*Inframe effect flat slab door

Melrose Lava
Inframe effect flat slab door













### Beauty is more than skin deep

Quintessentially Masterclass, The Signature Collection is so much more than a range of highly desirable and iconic pieces of furniture. It is a lifestyle choice, committed to giving you the best possible experience when selecting what goes into your new kitchen.

A range of innovative and iconic, design-led storage solutions that are not only practical but beautifully bespoke in appearance. Which one will be your favourite?



#### The Cocktail Cabinet

The Connery evokes a sense of glamour and occasion. A timeless feature and a jewel of the kitchen, the cocktail cabinet will always be a true classic.

- ✓ Perfect for the committed cocktail connoisseur and party host
- ✓ Included internal lighting, as standard
- ✓ 1970mm height option



✓ Lifetime guarantee on all Blum moving parts

### Width Options

500MM (SLIMLINE) 600MM (SLIMLINE)

800MM

900MM

1000MM

### ${\it Colour\ Options}$















### The Chef's Pantry

A quintessential storage feature that can be personalised to your needs, The Hathaway will quickly become your best friend in the kitchen.

- ✓ Perfect for the keen chef that needs all their store cupboard essentials in one easy-to-reach space
- ✓ 1970mm and 2150mm height options



✓ Lifetime guarantee on all Blum moving parts

### Width Options

400MM (SLIMLINE) 500MM (SLIMLINE) 600MM (SLIMLINE)

### Colour Options









# The Lansbury

### The Corner Pantry

A twist on the classic corner pantry, The Lansbury is a stand-out feature that will assist you with all of your organisational needs.

- ✓ Perfect for a busy lifestyle that requires maximum storage space
- ✓ Consider your perfect walk-in pantry available in all of our cabinet colour options to match your kitchen design perfectly
- ✓ Included internal lighting, as standard



✓ Lifetime guarantee on all Blum moving parts

### Height Options

1970MM

2150MM

### ${\it Colour\ Options}$

11 CABINET COLOURS









#### Internal Drawer Larder

If you want the ultimate kitchen storage, look no further than SpaceTower. One of the main benefits is the easy access from every angle – you can reach every item with complete ease. Perfect for the modest kitchen that needs to maximise storage space.

- ✓ Included internal lighting, as standard
- ✓ 1825mm, 1970mm, 2150mm height options



✓ Lifetime guarantee on all Blum moving parts

### Width Options

300MM (SLIMLINE)

400MM (SLIMLINE) 500MM (SLIMLINE)

600MM (SLIMLINE)

800MM

900MM

1000MM

### ${\it Colour\ Options}$















#### The Pull-Out Larder

A storage system that is strong, versatile and flexible. MagnaSpace will carry vastly more weight than alternative wirework systems and suit the needs of the most demanding of spaces and the most discerning of customers.

- ✓ Perfect for the meticulous organiser who desires all their essentials to be in one, easy to reach place
- √ 1250mm, 1825mm, 1970mm, 2150mm tall height options



✓ Lifetime guarantee on all Blum moving parts

#### Base and Tall Width Options

150MM (BASE ONLY)	300MM	400MM
500MM	600MM	

### ${\it Colour\ Options}$















LINEAPLUS

#### Widest Drawer and Wall Units

Create a stunning modern design with our widest ever cabinets. Available up to 2 meters wide, Linea base and lift up wall cabinets allow you to create an individual stand out design within your kitchen. LineaPlus are the widest, deepest drawers on the market. They have to be seen to be believed!

✓ Available ranges: Amalfi, Deco, Hampton, Larna, Ligna, Lumina, Madoc, Melrose, Sutton. *Metalix and Milano are available up to 1.2m wide* 



✓ Lifetime guarantee on Blum all moving parts

### Width Options

1200MM

1600MM

1800MM

2000MM


### Linea Drawer Box Options








\*INCLUDING LINEAPLUS











### Integrated Bin System

The VelaBin is sure to make light work of your kitchen waste. Featuring an efficient carbon bio filter lid\* that prevents any unwanted odours from escaping and the beautiful finish means that there is no unsightly wirework to be seen.

- ✓ Perfect for the waste conscious household
- ✓ Boasts the heaviest load and largest capacity on the market



✓ Lifetime guarantee on all moving parts

\*Not available as standard with the 600mm 64L bin system.

### Width Options

400MM	500MM	600MM
600MM (EXTRA DEEP)	700MM	800MM

### Drawer Box Options













### The Breakfast Dresser

The key features you must know about our breakfast dresser:

- ✓ Integrated drawer for coffee pods, teaspoons, teabags and other morning essentials
- ✓ Enough space to include your favourite coffee machine
- ✓ Hook your favourite mugs and cups into place, so they are always accessible
- ✓ 340mm deep
- ✓ Included internal lighting, as standard
- ✓ Bi-fold doors



✓ Lifetime guarantee on all Blum moving parts

### Height Options

#### 1210MM

FOR 40MM WORKTOPS **1220MM**FOR 30MM
WORKTOPS

**1230MM**FOR 20MM
WORKTOPS

1250MM FOR STANDALONE USE

#### Width Options

### 600MM

WITH TWO BI-FOLD DOORS 1200MM WITH FOUR BI-FOLD DOORS

### Cabinet Colour Options















#### The Bar Dresser

The key features you must know about our bar dresser:

- √ Two-tier bottle shelves, perfect for displaying your favourite drinks
- ✓ Hanging wine glass storage
- ✓ Mirrored-effect back and glass shelf
- ✓ 340mm deep
- ✓ Included internal lighting, as standard
- ✓ Bi-fold doors



✓ Lifetime guarantee on all Blum moving parts

### Height Options

1210MM

FOR 40MM WORKTOPS **1220MM** FOR 30MM WORKTOPS

**1230MM**FOR 20MM
WORKTOPS

1250MM FOR STANDALONE USE

### Width Options

600MM

WITH TWO
BI-FOLD
DOORS

1200MM WITH FOUR BI-FOLD DOORS

### Cabinet Colour Options













### The Display Dresser

The key features you must know about our display dresser:

- ✓ Three glass shelves
- ✓ Mirrored-effect back
- ✓ 340mm deep
- ✓ Included internal spot lighting, as standard
- ✓ Bi-fold doors



✓ Lifetime guarantee on all Blum moving parts

### Height Options

1210MM

FOR 40MM WORKTOPS **1220MM** FOR 30MM WORKTOPS

**1230MM**FOR 20MM
WORKTOPS

1250MM FOR STANDALONE USE

### Width Options

600MM

WITH TWO
BI-FOLD
DOORS

1200MM WITH FOUR BI-FOLD DOORS

### Cabinet Colour Options















### Cabinets with Bi-Fold Doors

Cabinets with bi-fold doors are both a design statement and a practical addition to any kitchen space. Having doors that don't protrude into walking spaces is a luxurious feature when you're tight on space. Throw open the doors to new possibilities with bi-fold door options and you'll never need to compromise on style with our comprehensive offering.

- ✓ Perfect for tight spaces and a minimalist design
- ✓ Available in base cabinets, wall cabinets, tall cabinets and corner cabinet options



✓ Lifetime guarantee on all Blum moving parts







### Wall and Base Bi-Fold Cabinets

FIVE WIDTH OPTIONS

#### Tall Bi-Fold Larder Cabinets

FIVE WIDTH OPTIONS THREE HEIGHT OPTIONS

### Cabinets with Sliding Doors

Our sliding door cabinets are a great alternative to standard doors. The side-to-side mechanism stops doors protruding into walking spaces and soft close makes them a pleasure to use. They come with the benefit of internal lighting for added practicality and a wow factor that will bring a unique look to your home.

- ✓ Perfect for tight spaces and a minimalist design
- ✓ Included internal lighting, as standard
- ✓ Available ranges: Larna, Deco, Madoc, Milano and Ligna



✓ Lifetime guarantee on all Blum moving parts

### Height Options

288MM

360MM

575MM

720MM

### Width Options

1200MM

1600MM

1800MM

2000MM



### Three Drawer Finish Options

The key features you must know about our drawer options:

- ✓ Portland Oak, Tuscan Walnut and Legrabox R-Design options hold 40kg in a standard drawer and 70kg in a pan drawer
- ✓ Feather light glide with soft-close as standard



✓ Lifetime guarantee on all Blum moving parts













### Eleven Cabinet Colour Options





STAINLESS STEEL WITH ANTHRACITE LINEN INTERIOR

### Freestanding Island Options

















## Utility and Laundry Room Organisation

Whilst the kitchens are the heart of our homes, utility rooms provide a practical workstation for the house, a dedicated area for laundry and space for other messy household chores. A well-planned utility room caters for washing baskets, ironing boards and vacuum cleaners. Our brand-new internal divider with dedicated ironing board storage ensures everything is perfectly stored when not in use.

- ✓ Dedicated ironing board storage
- ✓ Available for 500mm and 600mm cabinet widths
- ✓ Available for 1970mm and 2150mm larder heights



✓ Lifetime guarantee on all Blum moving parts

Visit our website to find out more.







## Utility and Laundry Room Organisation

A Boot Room is an elegant transition from outdoors to indoors. Having a dedicated space ensures that you and your family's outdoor apparel remains at the ready within a moment's notice of a new outdoor adventure.

Available in our full palette of painted kitchen colours, as well as many of our other popular ranges, this really is a fabulous way of adding a little more luxury to your home, whilst seamlessly connecting the kitchen and utility areas.

Visit our website to find out more.







## Classic Design Features















## Classic Design Features













## Modern Design Features













## Modern Design Features













The fiving Collection

## Enhance your home

The Living Collection is a range of freestanding furniture that enables you to connect seamlessly and complement the furniture between your kitchen and other areas of your home. It is all about creating your own style, perfect for multifunctional, family homes that embody today's demand for open plan living.

# The Living Collection

### Classic Configurations

Extend our timeless, classically styled kitchen furniture into your living spaces with our Classic freestanding furniture collection. Available in our Hampton, Marlborough or Melrose silk finish doors - you'll be spoilt for choice with our carefully selected palette of 25 painted colours.

Choose from the following width options: 500mm, 600mm, 800mm, 900mm, 1000mm, 1200mm (2 x 600mm drawers), 1500mm (3 x 500mm)







WALNUT

OAK

#### *Freestanding Options*



OPEN COFFEE TABLE (HEIGHT 478MM)



**COFFEE TABLE** (HEIGHT 478MM)



SIDE TABLE (HEIGHT 766MM)



SIDEBOARD (HEIGHT 766MM)



SIDEBOARD WITH MEDIA SHELF





MID HEIGHT DRESSER TALL DRESSER WITH OPEN SHELVES 190 (HEIGHT 1396MM) (HEIGHT 1702MM)



MID-HEIGHT DRESSER (HEIGHT 1396MM)



**OPEN SHELVES** (HEIGHT 1702MM)

### Colour Options

WISTERIA

MULBERRY

VINTAGE ROSE





## The Living Collection

#### Modern Configurations

Create a seamlessly sleek look throughout your home with our modern freestanding furniture. Our modern configurations are available in six of our wonderful modern doors - Deco, Larna, Ligna (Mayfield Oak only), Lumina, Madoc and Sutton.

Choose from the following width options: 500mm, 600mm, 800mm, 900mm, 1000mm, 1200mm (2 x 600mm drawers), 1500mm (3 x 500mm)



PORCELANA SILVER **PORCELANA** 

GOLD



HENLEY OAK PORTLAND OAK MAYFIELD OAK TUSCAN WALNUT DRIFTWOOD



#### Freestanding Options



COFFEE TABLE



SIDEBOARD



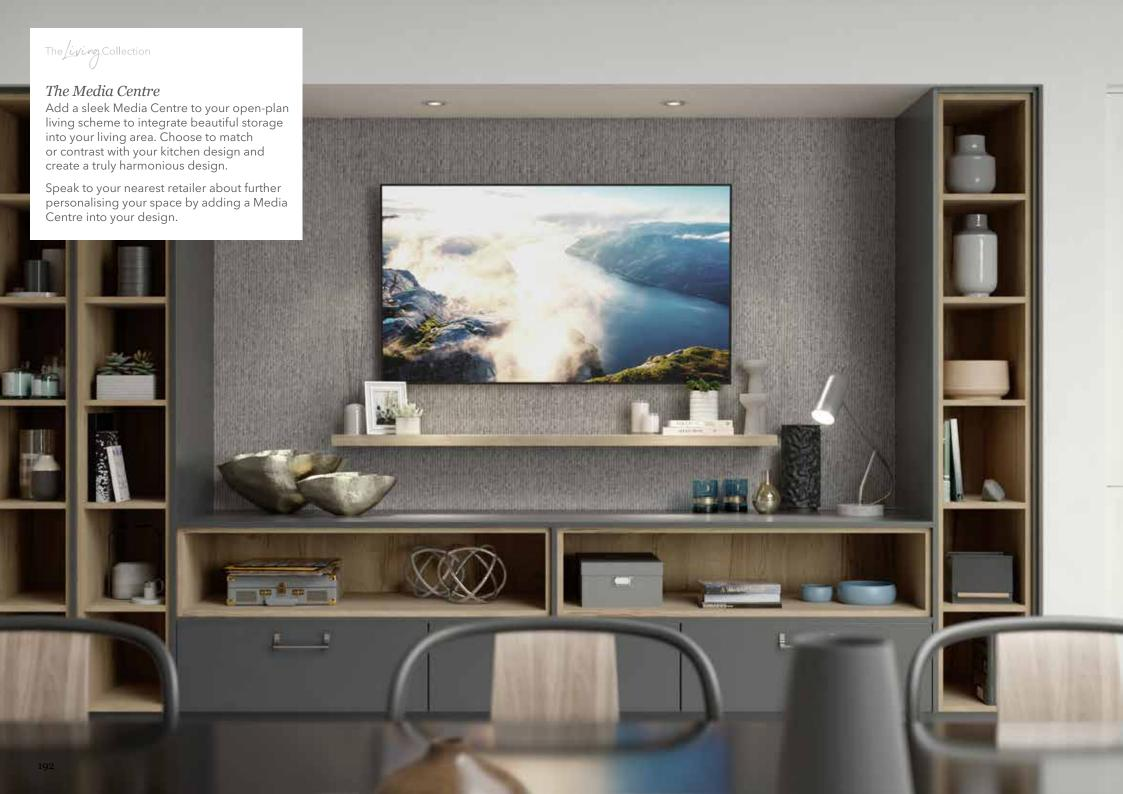
SIDEBOARD WITH MEDIA SHELF

#### Colour Options



RECLAIMED OAK URBAN SUEDE

SILVER OXIDE COPPER OXIDE



## Choose boldly. Why not?

We have taken you on a journey of colour, texture and finish. Along the way, we have explored how to mix and match different shades to create design statements that are personal to you. Maybe you've already found your winning colour combination. Was it our Warm Greys that caught your attention, or did you perhaps find yourselves captivated by our Blissful Blues?

There's no need to worry if you haven't yet found the dream combination to stop you in your tracks. The following pages will allow you to view all of our kitchen ranges, from Modern to Classic, as well as the compelling colour and texture options we have available.

Choose your colour. Choose your finish. Choose Masterclass.

## Larna



- MFC flat slab door
- Horizontal grain paint effect to front and back of door
- 1mm ABS edging
- 18mm thick flat slab door



SCOTS GREY



LIGHT GREY









STONE GREY GRAPHITE

Ligna



- MFC flat slab door
- 18mm thick with matching decor front and back
- 1mm matching ABS edge











FARMHOUSE OAK

LIGNA ALSO AVAILABLE:

- ✓ Matching splashbacks
- ✓ Matching upstands
- ✓ Matching 40mm cut and edged worktops

Lumina



- 18mm MDF flat slab door
- High gloss acrylic face
- 1mm radius to external edges
- The reverse of the door has a textured finish
- Matching ABS solid edging
- Choose from a matching or 'duo' glass effect edge













GREY





STONE GREY



NUTMEG





'DUO' GLASS EFFECT EDGE

## Madoc



- MFC flat slab door
- Vertical grain structure to front and back
- 1mm matching ABS edge, PUR glued
- 18mm thick flat slab door















**URBAN SUEDE** 

Sutton

- - MDF core flat slab door
  - 'Silk' finished cold pressed front face
  - 1mm 'Silk' ABS edging
  - 1mm soft radius corners and edges
  - The door has a matching reverse
  - Doors and drawers 18.5mm thick
  - Choose from a matching or Birch Ply effect edge























SILVER OXIDE COPPER OXIDE





INKWELL











Deco



- MFC flat slab door
- 18mm thick with lifelike decor to the front and a smooth back
- 1mm ABS edging







SILVER



PORCELANA GOLD

## Hampton

- MDF slab door
- Painted in a super smooth 'Silk' polyester paint to front, back and all edges
- Doors and drawers 18mm thick



## Oxwich

- 5
- MDF slab door
- Painted in a polyester paint to front, back and all edges
- Vertical grain texture
- Doors and drawers 18mm thick



## A mal fi

- A smooth, velvet-to-touch, lacquered flat slab door
- 1mm ABS edge
- Melamine finish to the reverse
- Doors and drawers are 18.6mm thick
- Stain resistant and easy to clean



## Italia



- MDF slab with J-pull handle design
- 2mm radius to edges
- Over painted in a high gloss finish
- Melamine finish to the reverse
- Doors and drawers are 22mm thick



## Melrose



- MDF slab door with small groove detail forming a 28mm wide 'inframe' effect to doors and drawers
- Painted in a super smooth 'Silk' polyester paint to front, back and all edges
- Doors and drawers 18mm thick



6

## Milano



- MDF flat slab door
- 18mm frontage decor laminated front and reverse (19.2mm finished size)
- 1mm ABS edging











CARRARA

MARBLE





EARTH STONE STORM CLOUD



PIETRA



PIETRA

**MILANO** ALSO AVAILABLE:

- ✓ Matching splashbacks
- ✓ Matching upstands
- ✓ Matching 20mm cut and edged worktops

## Roma



- MDF slab door with J-pull handle design
- Painted in a super smooth 'Silk' polyester paint to front, back and all edges
- Doors and drawers 22mm thick

#### HERITAGE GREY HIGHLAND **FARRINGDON** WHITE SCOTS GREY LIGHT GREY **DUST GREY GRAPHITE IVORY** STONE GREY STONE GREY LAVA LIGHT BLUE POWDER BLUE COASTAL MIST WINDSOR BLUE OXFORD BLUE **BISCUIT** SAGE GREEN HUNTER GREEN OLIVE **NEW FOREST** WISTERIA MULBERRY VINTAGE ROSE CLARET

## Metalix



- MDF flat slab door
- 18mm core with silver laminated reverse (19.2mm finished size)
- Laminated front finished with aluminium metallic foil with vertical brushed effect
- 1mm 3D metallic finish edging



**METALIX**ALSO AVAILABLE:

- ✓ Matching splashbacks
- ✓ Matching upstands

## Hatfield



- 22mm thick MDF five-piece shaker with small V joint detail
- Classic moulded frame
- Paint effect woodgrain finish
- Drawer fronts are solid slab design



## Kensington



- 22mm thick MDF five-piece slim shaker
- 60mm stiles and rails
- Wrapped door in vertical grained vinyl
- Drawer fronts are solid slab design



## **Padstow**



- 22mm thick MDF five-piece shaker
- 75mm stiles and rails
- Wrapped door with a matt vinyl finish
- Drawer fronts are solid slab design



4

## Ashbourne



- 20mm thick square solid Ash frame door with 85mm stiles and rails with an internal mould
- Veneered centre panel
- Grain structure visible through painted surface
- Drawer fronts are a solid slab design

#### ALSO AVAILABLE IN

✓ A primed option so that you can paint your new kitchen in any colour your heart desires!



## Bloomsbury



- 18.5mm MDF door with 60mm slim shaker design
- Painted in a super smooth 'Silk' polyester paint to front, back and all edges
- Drawer fronts are a solid slab design
- Doors and drawers 18.5mm thick



## Carnegie



- 20mm thick square solid Ash frame door with 105mm wide stiles and rails and V joint detail to the frame
- Veneered raised and fielded centre panel
- Grain structure visible through painted surface
- Drawer fronts are a traditional slab design

#### ALSO AVAILABLE IN

✓ Our primed option so that you can paint your new kitchen in any colour your heart desires!



## Hardwick



- 20mm thick, solid Ash frame slim shaker door with 75mm stiles and shallow recess Ash veneer centre panel
- Drawer fronts up to 175mm are a solid slab design, drawer fronts 283mm and higher are a shaker design
- Grain structure visible through painted surface

#### ALSO AVAILABLE IN

✓ Our primed option so that you can paint your new kitchen in any colour your heart desires!



## Marlborough



- 20mm MDF door with 90mm shaker design
- Painted in a super smooth 'Silk' polyester paint to front, back and all edges
- Drawer fronts are a solid slab design
- Doors and drawers 18.5mm thick



## Sherborne



- 20mm thick, square solid Ash shaker door with 105mm wide stiles and rails and V joint detail to the frame
- Flat Ash veneered centre panel
- Grain structure visible through painted surface

#### ALSO AVAILABLE IN

✓ Our primed option so that you can paint your new kitchen in any colour your heart desires!



202

## Solva



- 20mm thick, square solid Ash wide frame door with 105mm wide stiles and rails with V joint detail to frame
- Chamfered moulding to the inside edge around a flat Ash veneered centre panel
- Drawer fronts up to 175mm are a solid slab design, drawer fronts 283mm and higher are a shaker design
- Grain structure visible through painted surface

#### ALSO AVAILABLE IN

- ✓ Our primed option so that you can paint your new kitchen in any colour your heart desires!
- ✓ Natural Oak is the perfect way to create a true country classic



## Perfect Pairings

CHOOSING YOUR PERFECT HANDLES

When choosing your kitchen handles, you will want to make sure that they reflect your personality and enhance your kitchen style.

To see more of our handle advice and options, please visit our website.




Brecon Cup, Curved Pull and Knob



Hexagonal T-Bar and Handle



Edge Straight Handle



Metallic Edge, Pull and Bar Handle



Henley Knurled Knob and Bar Handle



Calgary Pull, Knob and Cup Handle



Monmouth Cup and Knob Handle



Modern T Pull and Double T-Pull Handle

## Thinking inside of the box

**OUR CABINETRY** 

How we live in our homes is evolving. Space-saving and easy to use storage solutions remain at the top of our wish lists, so we have torn up the rule book and opened the door to new opportunities.

Our cabinets are easy to use and offer you more space. By eliminating the need for old fashioned centre posts that appear inside most kitchen cabinets, we maximise every bit of available space and have increased the storage capacity by up to 30%!

Why not take a look at your current kitchen to fully appreciate the aesthetic and practical benefits that our market leading cabinetry can bring to your home?



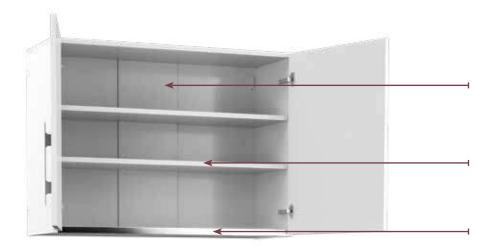
✓ Lifetime guarantee on all Blum moving parts




✓ 10-year warranty on cabinetry



√ 3-year warranty on door frontages and decor panels





#### No Centre Post

INCREASED SPACE, EASY ACCESS TO THE FULL WIDTH OF THE CABINET AND MORE USER FRIENDLY

Deeper Cabinets our standard wall cabinets offer 30% more storage capacity

#### Cabinet Rigidity

THE ALUMINIUM PROFILE PROVIDES
ADDED STABILITY AND SECURITY FROM
ITEMS FALLING OUT OF THE CABINET

#### Solid Cabinets

OUR CABINETS ARE BUILT TO LAST, WITH 18MM TOP AND BACK PANELS FOR ADDED STRENGTH AND STABILITY

#### No Centre Post

INCREASED SPACE, EASY ACCESS TO THE FULL WIDTH OF THE CABINET AND MORE USER FRIENDLY

#### Deeper Cabinets

OUR STANDARD BASE CABINETS OFFER
17% MORE USEABLE SHELF SPACE

#### Streamlined Hinge

SUPERIOR INLINE HINGE NOW OFFERS AN IMPROVED AESTHETIC VIEW

#### Cabinet Stability

SIX CABINET LEGS WITH SUPERIOR FIXINGS FOR INCREASED CABINET STRENGTH











Quintessentially Masterclass, The Signature Collection is so much more than a range of highly desirable and iconic pieces of furniture. It is a lifestyle choice, committed to giving you the best possible experience when selecting what goes into your new kitchen.

A range of innovative, design-led storage solutions that are not only practical but beautifully bespoke in appearance. Which one will be your favourite?





Sideboard

IN HAMPTON LAVA

The Living Collection is a range of freestanding furniture that enables you to connect seamlessly and complement the furniture between your kitchen and other areas of your home. It is all about creating your own style, perfect for multi-functional, family homes that embody today's demand for open plan living.







### *Get the look*

With ever changing trends and so many different things to take into consideration, we have carefully set out to create a brochure that is full of inspiration and design ideas, which will allow you to discover your dream kitchen.

To achieve your desired look, let us walk you through a variety of combinations that bring together colour, texture and design elements in ways that will set your kitchen apart. After all, we have spent nearly 50 years honing our craft and perfecting our range. Rest assured, you are in safe hands.

Discover a wide range of mix and match design options within each colour palette, including warming woods, striking stone and marble effect ranges, and modern flat slab-styled kitchens. You can then select the perfect storage and design features for your kitchen from the Signature & Living Collections at the back of the brochure.

#### Let's talk about colour...

CHOOSING YOUR PERFECT COLOUR, TEXTURE AND FINISH

We have created a diverse colour palette that allows you to reflect your personality within your new kitchen.

- Step 1 Our Warm and Cool colour palettes offer you the perfect starting point for your journey. Choose to design a neutral scheme by mixing, matching or contrasting your favourite warm or cool colour tones, or alternatively, style your kitchen using your favourite base colour and add an accent colour, textured finish, or both to pack a punch.
- Step 2 Be bold and embrace your favourite accent colour, which will add a real sense of flair and excitement into your design. It's a perfect way to personalise your new kitchen and ensure your kitchen stands out from the crowd.
- Step 3 Finally, choose to add another dimension to the kitchen by introducing a textured element to the design such as stone, marble, timber or a metallic effect finish, which will add a real sense of glamour. A number of these are also available as matching work surfaces, splashbacks and upstands, as shown in the range finder at the back of the brochure.









Step 3 *Add some texture* 











Striking Stones and Marbles









SILVER OXIDE

COPPER OXIDE

PORCELANA GOLD

PORCELANA SILVER Striking Stones and Marbles

LEVANTE MARBLE

CARRARA MARBLE

ARCTIC FROST SILVER SHADOW



STORM CLOUD









RUSTIC LEATHER





















PORTLAND OAK HENLEY OAK

DRIFTWOOD

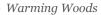
TUSCAN WALNUT

HOXTON OAK

RECLAIMED OAK

WASHED OAK MAYFIELD OAK

FARMHOUSE OAK

















FLORENCE OAK ALASKAN OAK

ALUMINIUM

TITANIUM

BRONZE

COPPER

BRASS

# Explore... The Warm Palette

THE WARM PALETTE IS THE PERFECT STARTING POINT TO CREATE A PLEASANT AND STYLISH DESIGN. MIX COLOURS SUCH AS HIGHLAND STONE AND LAVA TO CREATE A NEUTRAL, YET STRIKING LOOK WITHIN A STATEMENT TWO-TONE KITCHEN. ALTERNATIVELY, CHOOSE A BASE TONE AND THEN LAYER WITH ONE OF OUR MORE VIBRANT COLOURS AND ADD TEXTURE TO GIVE A BOLD, YET COHESIVE LOOK.

**IVORY** HERITAGE GREY HIGHLAND STONE **FARRINGDON GREY** 

**BURNT UMBER** 



Lumina Highland Stone HIGH GLOSS FLAT SLAB DOOR















Sutton Burnt Umber SILK FLAT SLAB DOOR



















Melrose Lava
Inframe effect flat slab door



Milano Earth Stone
STONE EFFECT WORKTOP

Ligna Florence Oak


Metalix Titanium

METALLIC SPLASHBACK AND HANDLE RAIL









Sutton Highland Stone SILK FLAT SLAB DOOR

Sutton *Autumn Blush* silk flat slab door



Stone Grey
SILK PAINTED HANDLE RAIL

Portland Oak











Sutton Highland Stone SILK FLAT SLAB DOOR





Metalix Brassmetallic splashback and handle rail







Hampton Highland Stone
SILK PAINTED FLAT SLAB DOOR
WITH MATCHING HANDLE RAIL

Hampton Farringdon Grey
SILK PAINTED FLAT SLAB DOOR
WITH MATCHING HANDLE RAIL

















Milano Levante Marble
MARBLE EFFECT WORKTOP

Portland Oak
WINE RACK

Farringdon Grey
SILK PAINTED HANDLE RAIL







Larna Highland Stone
PAINT EFFECT FLAT SLAB DOOR



Milano Levante Marble MARBLE EFFECT WORKTOP







### Be Inspired by our Real Kitchens

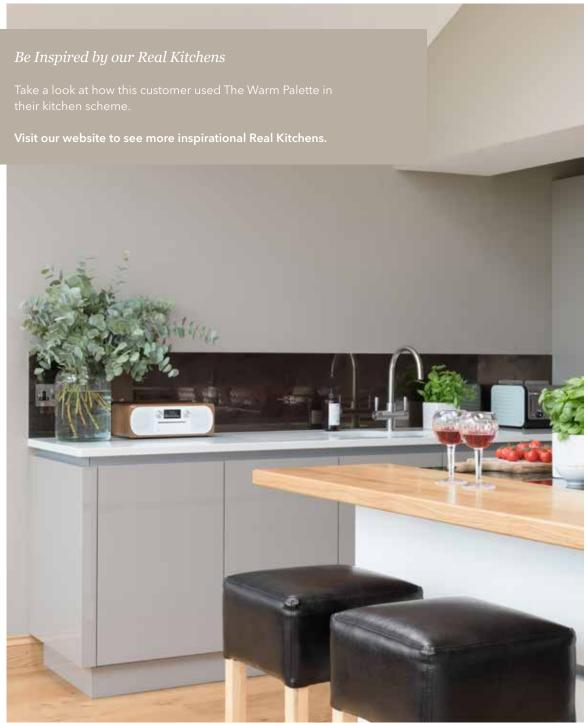
Take a look at how this customer used The Warm Palette in their kitcher scheme. As seen in **KBB Magazine.** 

Visit our website to see more inspirational Real Kitchens.













# Explore... Blissful Blues

PERFECT WHEN USED AS AN ACCENT, BLISSFUL BLUES CAN ADD DRAMA WHEN MIXED WITH WOODGRAIN AND STONE FINISHES, SUCH AS LIGNA AND MILANO. ENHANCE THE NATURAL APPEAL OF A PROPERTY BY OPTING FOR WINDSOR BLUE OR OXFORD BLUE AND REALLY MAKE A STATEMENT!

LIGHT BLUE

POWDER BLUE

COASTAL MIST

WINDSOR BLUE

HEATHER SLATE

OXFORD BLUE

INKWELL






Sutton Heather Slate SILK FLAT SLAB DOOR





Metalix Brassmetallic splashback and handle rail








Sutton Heather Slate SILK FLAT SLAB DOOR









Hampton Oxford Blue SILK PAINTED FLAT SLAB DOOR WITH MATCHING HANDLE RAIL




















Sutton *Inkwell* 

SILK FLAT SLAB DOOR

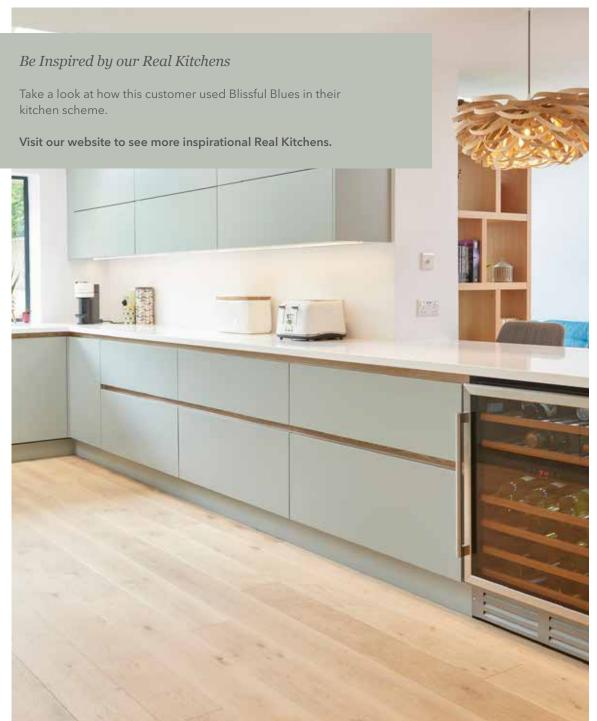
Sutton Farringdon Grey SILK FLAT SLAB DOOR AND MATCHING HANDLE RAIL







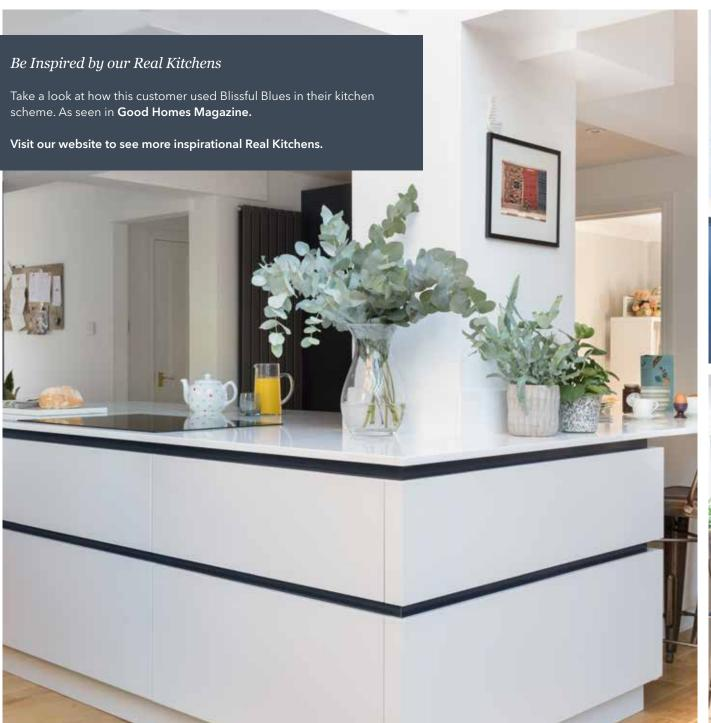




















### Be Inspired by our Real Kitchens

Take a look at how this customer used Blissful Blues in their kitchen scheme. As seen in **Designer Magazine.** 

Visit our website to see more inspirational Real Kitchens.







# Explore... The Cool Palette

THE COOL PALETTE IS FABULOUSLY VERSATILE AND LENDS ITSELF TO MANY DIFFERENT LOOKS. MAKE A REAL STATEMENT AND CHOOSE TO GO SUPER DARK OR CONSIDER SCOTS GREY, MIXED WITH A TEXTURED FINISH SUCH AS MILANO LEVANTE MARBLE, FOR A CALM AND COOL IMPACT!

WHITE

SCOTS GREY

LIGHT GREY

DUST GREY

GRAPHITE

ONYX





Amalfi Onyx SMOOTH LACQUERED FLAT SLAB DOOR

Amalfi Sunset
SMOOTH LACQUERED FLAT SLAB DOOR




Onyx SMOOTH HANDLE RAIL







Amalfi *Onyx* smooth lacquered flat slab door











Sutton Scots Grey
SILK FLAT SLAB DOOR



Milano Levante Marble
MARBLE EFFECT WORKTOP

Onyx SMOOTH HANDLE RAIL











Sutton Light Grey
SILK FLAT SLAB DOOR



Milano Levante Marble
MARBLE EFFECT WORKTOP

*Aluminium* textured handle rai







Hampton Scots Grey
SILK PAINTED FLAT SLAB DOOR

Deco Silver Oxide
STONE EFFECT FLAT SLAB DOOR

Milano Levante Marble
MARBLE EFFECT WORKTOP

Onyx smooth handle rail









Larna *Graphite*PAINT EFFECT FLAT SLAB DOOR







*Aluminium* fextured handle rail



Sutton Light Grey
SILK FLAT SLAB DOOR



Milano Levante Marble
MARBLE EFFECT WORKTOP

*Aluminium* FEXTURED HANDLE RAIL







Sutton Dust Grey

Milano Levante Marble
MARBLE EFFECT WORKTOP

*Aluminium* textured handle rail




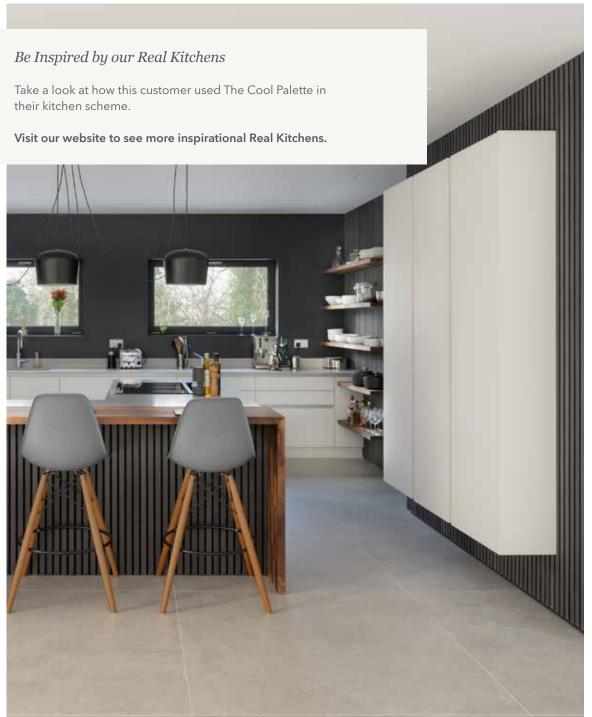

















#### Be Inspired by our Real Kitchens

Take a look at how this customer used The Cool Palette in their kitchen scheme

Visit our website to see more inspirational Real Kitchens.









# Explore... Ravishing Reds

CONSIDER A SOFT SHADE THAT EXUDES WARMTH, SUCH AS AUTUMN BLUSH, OR GO FOR SOMETHING COMPLETELY DIFFERENT AND OPT FOR A HINT OF CLARET TO ADD A SPLASH OF WARM COLOUR TO YOUR NEW KITCHEN SCHEME.

CLARET



Sutton *Autumn Blush* silk flat slab door with birch ply edge

Sutton White
SILK FLAT SLAB DOOR WITH BIRCH PLY EDGE

Milano Levante Marble
MARBLE EFFECT WORKTOP

White SILK PAINTED HANDLE RAIL









Sutton Autumn Blush
SILK FLAT SLAB DOOR WITH MATCHING EDGI

Sutton *Highland Stone*SILK FLAT SLAB DOOR WITH MATCHING EDGE







# Explore... Glorious Greens

CURIOUS ABOUT HOW TO MAKE THIS TRENDY HUE WORK FOR YOUR SPACE? LOOK NO FURTHER THIS PALETTE PROVES THAT GREEN IS ONE OF THE MOST VERSATILE COLOUR OPTIONS THERE IS





Sutton New Forest
SILK FLAT SLAB DOOR WITH BIRCH PLY EDGE

Sutton Highland Stone
SILK FLAT SLAB DOOR WITH BIRCH PLY EDGE

Milano Levante Marble
MARBLE EFFECT WORKTOP


Portland Oak
FLOATING SHELVES AND
TEXTURED HANDLE RAIL







Hampton New Forest SILK PAINTED FLAT SLAB DOOR







### Be Inspired by our Real Kitchens

Take a look at how this customer used Glorious Greens in theikitchen scheme

Visit our website to see more inspirational Real Kitchens.







## Beauty is more than skin deep

Quintessentially Masterclass, The Signature Collection is so much more than a range of highly desirable and iconic pieces of furniture. It is a lifestyle choice, committed to giving you the best possible experience when selecting what goes into your new kitchen.

A range of innovative and iconic, design-led storage solutions that are not only practical but beautifully bespoke in appearance. Which one will be your favourite?



#### Internal Drawer Larder

If you want the ultimate kitchen storage, look no further than SpaceTower. One of the main benefits is the easy access from every angle – you can reach every item with complete ease. Perfect for the modest kitchen that needs to maximise storage space.

- ✓ Included internal lighting, as standard
- ✓ 1857mm, 2002mm and 2182mm height options



✓ Lifetime guarantee on all Blum moving parts

### Width Options

300MM (SLIMLINE)

400MM (SLIMLINE) 500MM (SLIMLINE)

600MM (SLIMLINE)

800MM

900MM

1000MM

### Colour Options









#### The Pull-Out Larder

A storage system that is strong, versatile and flexible. MagnaSpace will carry vastly more weight than alternative wirework systems and suit the needs of the most demanding of spaces and the most discerning of customers.

- ✓ Perfect for the meticulous organiser who desires all their essentials to be in one easy-to-reach place
- ✓ 1250mm, 1857mm, 2002mm, 2182mm tall height options



✓ Lifetime guarantee on all Blum moving parts

#### Base and Tall Width Options

150MM (BASE ONLY)	300MM	400MM
500MM	600MM	

### ${\it Colour\ Options}$









LINEAPLUS

#### Widest Drawer and Wall Units

Create a stunning modern design with our widest ever cabinets. Available up to 2 meters wide, Linea base and lift up wall cabinets allow you to create an individual stand out design within your kitchen. LineaPlus are the widest, deepest drawers on the market. They have to be seen to be believed!

✓ Available ranges: Amalfi, Deco, Hampton, Larna, Ligna, Lumina, Madoc, Melrose, Sutton. *Metalix and Milano are available up to 1.2m wide* 



✓ Lifetime guarantee on Blum all moving parts

#### Width Options

1200MM

1600MM

1800MM

2000MM

### Linea Drawer Box Options





















### Integrated Bin System

The VelaBin is sure to make light work of your kitchen recycling. Featuring an efficient carbon bio filter lid\* that prevents any unwanted odours from escaping and the beautiful finish means that there is no unsightly wirework to be seen.

- ✓ Perfect for the waste conscious household
- ✓ Boasts the heaviest load and largest capacity on the market
- ✓ One bin system can house all of your recycling needs



✓ Lifetime guarantee on all Blum moving parts

\*Not available as standard with the 600mm 64L bin system.

### Width Options

400MM	500MM	600MM
600MM (EXTRA DEEP)	700MM	800MM

### Drawer Box Options







### Cabinets with Sliding Doors

Our sliding door cabinets are a great alternative to standard doors. The side-to-side mechanism stops doors protruding into walking spaces and soft close makes them a pleasure to use. They come with the benefit of internal lighting for added practicality and a wow factor that will bring a unique look to your home.

- ✓ Perfect for tight spaces and a minimalist design
- ✓ Included internal lighting, as standard
- ✓ Available ranges: Larna, Deco, Madoc, Milano and Ligna



✓ Lifetime guarantee on all Blum moving parts

### Height Options

288MM

360MM

575MM

720MM


### Width Options

1200MM

1600MM

1800MM

2000MM





### Drawer Finish Options

Key features you must know about our drawer options:

- ✓ Legrabox R-Design holds 40kg in a standard drawer and 70kg in pan drawer
- ✓ Feather light glide with soft-close as standard
- ✓ Available to mix and match with Portland Oak and Tuscan Walnut accessories, such as cutlery inserts



✓ Lifetime guarantee on all Blum moving parts





WALNUT









### Modern Island Designs









### Utility and Laundry Room Organisation

Whilst the kitchens are the heart of our homes, utility rooms provide a practical workstation for the house, a dedicated area for laundry and space for other messy household chores. A well-planned utility room caters for washing baskets, ironing boards and vacuum cleaners. Our brand-new internal divider with dedicated ironing board storage ensures everything is perfectly stored when not in use.

- ✓ Dedicated ironing board storage
- ✓ Available for 500mm and 600mm cabinet widths
- ✓ Available for 2002mm and 2182mm larder heights



✓ Lifetime guarantee on all Blum moving parts

Visit our website to find out more.





The Signature Collection

### Modern Design Features











The Signature Collection

### Modern Design Features













The fiving Collection

## Enhance your home

The Living Collection is a range of freestanding furniture that enables you to connect seamlessly and complement the furniture between your kitchen and other areas of your home. It is all about creating your own style, perfect for multifunctional, family homes that embody today's demand for open plan living.

## The Living Collection

### Classic Configurations

Extend our timeless, classically styled kitchen furniture into your living spaces with our Classic freestanding furniture collection. Available in our Hampton, Marlborough or Melrose silk finish doors - you'll be spoilt for choice with our carefully selected palette of 25 painted colours.

Choose from the following width options: 500mm, 600mm, 800mm, 900mm, 1000mm, 1200mm (2 x 600mm drawers), 1500mm (3 x 500mm)







### *Freestanding Options*



OPEN COFFEE TABLE (HEIGHT 478MM)



**COFFEE TABLE** (HEIGHT 478MM)



SIDE TABLE (HEIGHT 766MM)



SIDEBOARD (HEIGHT 766MM)



MEDIA SHELF



MID HEIGHT DRESSER TALL DRESSER WITH OPEN SHELVES (HEIGHT 1702MM) 106 (HEIGHT 1396MM)



SIDEBOARD WITH



MID-HEIGHT DRESSER

(HEIGHT 1396MM)

TALL DRESSER WITH **OPEN SHELVES** (HEIGHT 1702MM)

### Colour Options

WISTERIA

MULBERRY

VINTAGE ROSE



CLARET

**Options** 

**PORTLAND** 

OAK

**TUSCAN** 

WALNUT

## The Living Collection

### Modern Configurations

Create a seamlessly sleek look throughout your home with our modern freestanding furniture. Our modern configurations are available in six of our wonderful modern doors - Deco, Larna, Ligna (Mayfield Oak only), Lumina, Madoc and Sutton.

Choose from the following width options: 500mm, 600mm, 800mm, 900mm, 1000mm, 1200mm (2 x 600mm drawers), 1500mm (3 x 500mm)



PORCELANA SILVER **PORCELANA** 

GOLD



HENLEY OAK PORTLAND OAK MAYFIELD OAK TUSCAN WALNUT DRIFTWOOD



### Freestanding Options



COFFEE TABLE



SIDEBOARD

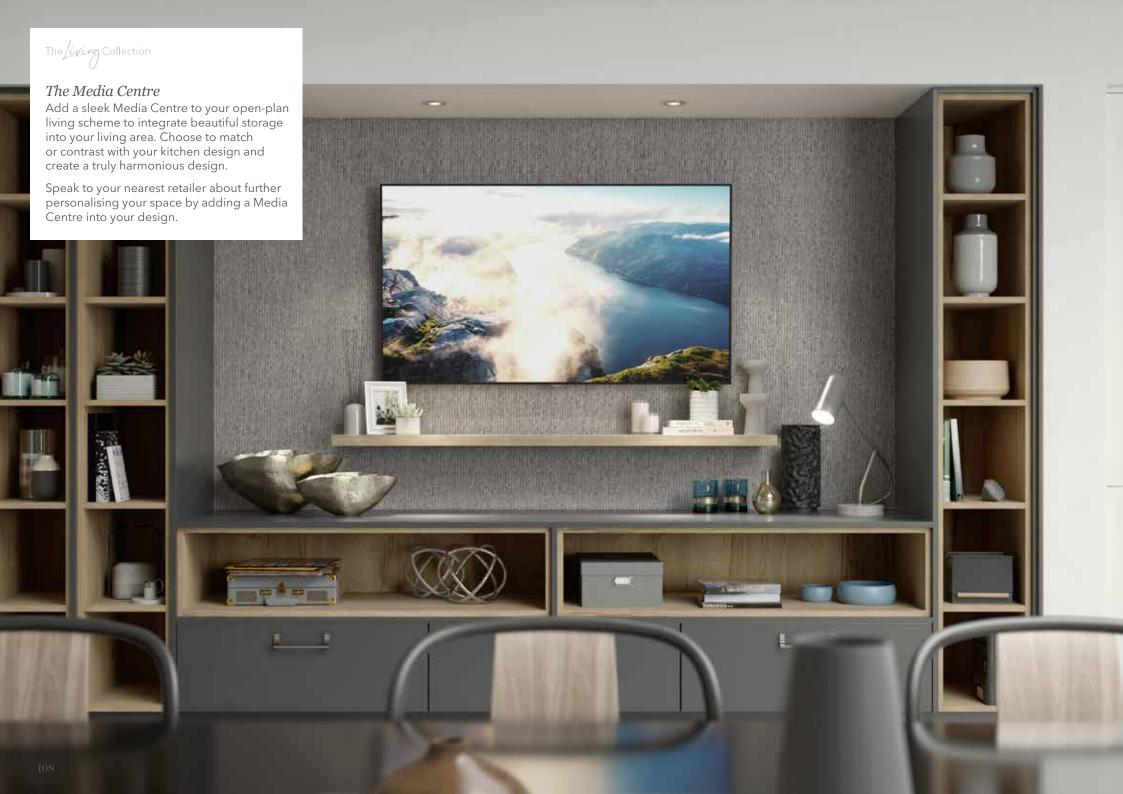


SIDEBOARD WITH MEDIA SHELF

### Colour Options



SILVER OXIDE COPPER OXIDE



### Choose boldly. Why not?

We have taken you on a journey of colour, texture and finish. Along the way, we have explored how to mix and match different shades to create design statements that are personal to you. Maybe you've already found your winning colour combination. Was it our Warm Greys that caught your attention, or did you perhaps find yourselves captivated by our Blissful Blues?

There's no need to worry if you haven't yet found the dream combination to stop you in your tracks. The following pages will allow you to view all of our kitchen ranges, as well as the compelling colour and texture options we have available.

Choose your colour. Choose your finish. **Choose Masterclass.** 

### Larna



- MFC flat slab door
- Horizontal grain paint effect to front and back of door
- 1mm ABS edging
- 18mm thick flat slab door



SCOTS GREY



LIGHT GREY









STONE GREY GRAPHITE

Ligna



- MFC flat slab door
- 18mm thick with matching decor front and back
- 1mm matching ABS edge











FARMHOUSE OAK

LIGNA ALSO AVAILABLE:

- ✓ Matching splashbacks
- ✓ Matching upstands
- ✓ Matching 40mm cut and edged worktops

Lumina



- 18mm MDF flat slab door
- High gloss acrylic face
- 1mm radius to external edges
- The reverse of the door has a textured finish
- Matching ABS solid edging
- Choose from a matching or 'duo' glass effect edge













GREY





STONE GREY



NUTMEG





2/3

### Madoc



- MFC flat slab door
- Vertical grain structure to front and back
- 1mm matching ABS edge, PUR glued
- 18mm thick flat slab door

















**URBAN SUEDE** 

Sutton

- - MDF core flat slab door
  - 'Silk' finished cold pressed front face
  - 1mm 'Silk' ABS edging
  - 1mm soft radius corners and edges
  - The door has a matching reverse
  - Doors and drawers 18.5mm thick
  - Choose from a matching or Birch Ply effect edge



SCOTS GREY















STONE GREY







INKWELL











Deco



- MFC flat slab door
- •18mm thick with lifelike decor to the front and a smooth back
- 1mm ABS edging





SILVER OXIDE COPPER OXIDE



SILVER



PORCELANA GOLD

### Hampton

- MDF slab door
- Painted in a super smooth 'Silk' polyester paint to front, back and all edges
- Doors and drawers 18mm thick



### Oxwich

- CAWICH
- MDF slab door
- Painted in a polyester paint to front, back and all edges
- Vertical grain texture
- Doors and drawers 18mm thick



## Amalfi

- A smooth, velvet-to-touch, lacquered flat slab door
- 1mm ABS edge
- Melamine finish to the reverse
- Doors and drawers are 18.6mm thick
- Stain resistant and easy to clean



5

### Melrose

- MDF slab door with small groove detail forming a 28mm wide 'inframe' effect to doors and drawers
- Painted in a super smooth 'Silk' polyester paint to front, back and all edges
- Doors and drawers 18mm thick



### Milano



- MDF flat slab door
- 18mm frontage decor laminated front and reverse (19.2mm finished size)
- 1mm ABS edging



ARCTIC FROST



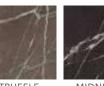












EARTH STONE STORM CLOUD TRUFFLE PIETRA

MIDNIGHT PIETRA

**MILANO** ALSO AVAILABLE:

- ✓ Matching splashbacks
- ✓ Matching upstands
- ✓ Matching 20mm cut and edged worktops

### Metalix



- MDF flat slab door
- 18mm core with silver laminated reverse (19.2mm finished size)
- Laminated front finished with aluminium metallic foil with vertical brushed effect
- 1mm 3D metallic finish edging



**METALIX**ALSO AVAILABLE:

- ✓ Matching splashbacks
- ✓ Matching upstands


7



### Perfect Pairings

PERSONALISE YOUR HANDLE RAIL

The very definition of a true handleless kitchen is its handle rail, it's what gives your kitchen the wow factor. H Line has more personalisation options than ever before. Pick one of our many handle rail colour options to complement your kitchen, or a contrasting colour to make a real design statement.

















## Thinking inside of the box

**OUR CABINETRY** 

How we live in our homes is evolving. Space-saving and easy to use storage solutions remain at the top of our wish lists, so we have torn up the rule book and opened the door to new opportunities.

Our cabinets are easy to use and offer you more space. By eliminating the need for old fashioned centre posts that appear inside most kitchen cabinets, we maximise every bit of available space and have increased the storage capacity by up to 30%!

Why not take a look at your current kitchen to fully appreciate the aesthetic and practical benefits that our market leading cabinetry can bring to your home?




✓ Lifetime guarantee on all Blum moving parts



✓ 10-year warranty on cabinetry



√ 3-year warranty on door frontages and decor panels



Solid Cabinets

ADDED STABILITY

No Centre Post

INCREASED SPACE, EASY ACCESS TO

THE FULL WIDTH OF THE CABINET

OUR STANDARD WALL CABINETS
OFFER 30% MORE STORAGE CAPACITY

THE ALUMINIUM PROFILE PROVIDES

AND MORE USER FRIENDLY

Deeper Cabinets

Cabinet Rigidity

OUR CABINETS ARE BUILT TO LAST, WITH 18MM TOP AND BACK PANELS FOR ADDED STRENGTH AND STABILITY

#### No Centre Post

INCREASED SPACE, EASY ACCESS TO THE FULL WIDTH OF THE CABINET AND MORE USER FRIENDLY

### Deeper Cabinets


OUR STANDARD BASE CABINETS OFFER 17% MORE USEABLE SHELF SPACE

### Streamlined Hinge

SUPERIOR INLINE HINGE PLATE NOW OFFERS AN IMPROVED AESTHETIC VIEW

#### Cabinet Stability

SIX CABINET LEGS WITH SUPERIOR FIXINGS FOR INCREASED CABINET STRENGTH





## Get in touch...

If you are thinking of transforming your kitchen space, our team would absolutely love to hear from you. Our experienced design professionals will guide you through the process, enabling you to personalise your kitchen, incorporating all of the finer details you desire.

Take the first step towards creating a simply stunning centrepiece to your home by getting in touch with us via the contact details below.

We look forward to hearing from you soon.

York Malton
Unit 7 & 8
Flexspace Unit 5, Enterprise Park (Yellow Zone)
Audax Cl 13 Cherry Farm Close
York Malton

YO17 6FA

Tel: **01904 479 792** 

YO30 4RA

Email: sales@counterinteriors.co.uk

www.counterinteriors.co.uk





